Datenblatt, Version 23 - 6/14/2023 4:13 PM - We reserve the right to make technical changes.

Data sheet

iCombi® Classic 6-1/1 E/G



Capacity

- > Removable standard racks with 68 mm insertion distance
- > Wide range of accessories for various cooking processes such as grilling, braising or baking
- > For use with 1/1, 1/2, 2/3, 1/3 GN accessories and optional baking standard accessories (400 x 600 mm)

Combi-steamer mode

- > Steam 30 °C 130 °C
- > Convection 30 °C 300 °C
- > Combination of steam and convection from 30 °C - 300 °C

ClimaPlus

- > Climate management humidity measurement and control
- Humidity adjustment in 10% increments

Description

> Combi-steamer in accordance with DIN 18866 for most cooking methods used in commercial kitchens for the optional use of steam and convection, individually, successively or together.

Unit description and functional features

Cooking functions

- > ClimaPlus: Active climate management in the cooking chamber, which constantly measures and regulates the humidity and ensures effective dehumidification with high productivity, cooking quality and low energy consumption. The humidity is set in 10% increments and can be tracked on the digital display for accurate manual cooking.
- Dynamic air turbulence in the cooking chamber due to the reversing high-performance fan wheel with five manually programmable fan wheel speeds. The optimal energy input results in a high level of uniformity and short cooking times.
- > Effective steam generator for optimal steam performance even at low temperatures below 100 °C
- > Integrated, maintenance-free grease separation system with no additional grease filter
- Cool-down function for fast cooling of the cooking chamber by means of a fan wheel
- > Core temperature measurement using a core temperature sensor and optional positioning aid
- > Delta-T cooking for particularly gentle preparation with minimal cooking losses
- Digital temperature display adjustable in °C or °F, display of target and actual values
- Digital display of the cooking chamber humidity and time, display of target and actual values
- > Individual programming of up to 100 single or multi-level cooking programmes with up to 12 increments
- > Individual adjustment of the cooking parameters time, temperature and humidity of a programme increment during operation
- > Easy transfer of cooking programmes to other cooking systems with a USB stick
- Integrated hand shower with automatic return and switchable spray and single jet function
- > Energy-saving, long-life LED lighting in the cooking chamber with high colour rendering for quick detection of the current state of food
- > Free hotlines for questions regarding technology and application support (ChefLine)

Occupational and operational safety

- > Electronic safety temperature limiter for steam generator and convection heating
- > Integrated fan wheel brake
- > Use of Active Green cleaner tabs and care tabs (solid matter cleaner) for optimal work safety
- > HACCP data memory and output via USB
- > Tested according to national and international standards for unsupervised operation
- > Maximum rack height not higher than 1.6 m when using a RATIONAL base frame
- > Ergonomic door handle with right/left opening and door closing function

Networking

- > Integrated, IP-protected USB interface for local data exchange
- > Optional integrated, IP-protected Ethernet interface
- > Optional integrated WLAN interface (including Ethernet interface)

Cleaning and care

- > Automatic cleaning and care system for cooking cabinet and steam generator independent of the mains pressure
- > Care system: Automatic cleaning and descaling of steam generator
- > 4 different cleaning programmes for unsupervised cleaning, even overnight
- > Simple and intuitive operation of the cleaning programmes: Display of the selected cleaning programme, the recommended amount of tabs and remaining cleaning time
- > Safe completion of cleaning after power failure with detergent-free cooking chamber
- > Use of phosphate and phosphorous free Active Green cleaning tabs and care tabs
- > Hygienic, floor-level installation without feet for easy and safe cleaning
- > Unit door with ventilated double glass pane and swivelling inner pane for easy cleaning
- > Material inside and outside stainless steel DIN 1.4301, seamless hygienic cooking chamber with rounded corners and optimised air flow
- > Easy and safe external cleaning thanks to glass and stainless steel surfaces as well as protection against water jets from all directions due to IPX5 protection rating

Operation

- > 4.3 inch TFT colour display and soft keys for simple, intuitive operation. Operating modes and functions are optically highlighted
- > Simple operation and exact settings due to the central setting wheel with push function

- > Acoustic prompt and visual display when user intervention is required
- > Exhaust/condensation hoods (accessories) with situation-specific customisation of suction power and transmission of service messages.

Installation, maintenance and environment

- > Professional installation by certified technicians recommended by RATIONAL
- > Fixed waste water connection conforming to SVGW requirements is permitted
- > Customisation to the installation location (height above sea level) with automatic calibration
- > Operation without water softeners and without additional manual descaling is possible
- > Installation flush with the floor and wall by connection in the base area*
- > 2 pane cooking chamber door with heat-reflecting special coating for minimal energy loss
- > Service diagnosis system with automatic display of service messages
- > Regular maintenance is recommended. Maintenance according to the manufacturer's recommendations is available from RATIONAL Service Partners
- > Energy efficiency tested and passed in accordance with ENERGY STAR. Published at www.energystar.gov
- > RATIONAL 2 year guarantee** on new units (including parts, work and journey)
- > *For details, see the installation or designer manual
- > **Terms and conditions apply, see manufacturer's guarantee policy on the website www.rational-online.com

Options

- > Hinging rack and air baffle for baking standard accessories (400 x 600 mm)
- > Cooking chamber door with left-hinged opening
- > MarineLine Marine design
- > SecurityLine Prison and security version
- > MobilityLine Mobile design (can be ordered as a separate accessory)
- > HeavyDutyLine particularly resilient design
- > Integrated fat drain
- > Mobile oven rack package
- > Safety door lock
- > Potential-free contact for connecting an external signal unit
- > Control panel protection
- > Lockable control panel
- > Capability to connect to an energy optimisation system
- > Integrated, IP-protected Ethernet interface

Dimensions and weight

Dimensions (W x H x D)	
Cooking system (body)	850 x 754 x 775 mm
Cooking system (complete)	850 x 804 x 842 mm
Cooking system with packaging	935 x 960 x 955 mm
Maximum working height top rack*	≤ 1.60 m

*with use of an appropriate RATIONAL base frame

Weight	
Maximum loading quantities/rack	5 kg
Maximum total loading quantities	30 kg
Weight electric unit without packaging	95 kg
Weight electric unit with packaging	114 kg
Weight gas unit without packaging	110 kg
Weight gas unit with packaging	129 kg

Connection requirements electric

•	
Voltage 3 NAC 400 V	
Electrical connected loads	10.8 kW
Steam mode output	9 kW
Convection mode output	10.25 kW
Fuse	16 A
RCD model	F
Voltage 3 AC 220 V	
Electrical connected loads	9.9 kW
Steam mode output	8.23 kW
Convection mode output	9.38 kW
Fuse	32 A
RCD model	В
Voltage 1 NAC 230 V	
Electrical connected loads	10.8 kW
Steam mode output	9 kW
Convection mode output	10.25 kW
Fuse	50 A
RCD model	F

Connection requirements gas

LPG G30	
Total nominal thermal load	13.5 kW
Nominal thermal load steam mode	12.5 kW
Nominal thermal load convection mode	13.5 kW
Required connection flow pressure	25-57.5 mbar
Natural gas H G20	
Total nominal thermal load	13 kW
Nominal thermal load steam mode	12 kW
Nominal thermal load convection mode	13 kW
Required connection flow pressure	18-25 mbar

Gas supply/connection: 3/4"

Other gas types and voltages on request

Connection requirements gas

Voltage 1 NAC 230 V	
Connected loads gas	0.6 kW
Fuse	16 A
RCD model	F

Connection requirements gas

LPG G31	
Total nominal thermal load	13 kW
Nominal thermal load steam mode	12 kW
Nominal thermal load convection mode	13 kW
Required connection flow pressure	25-57.5 mbar/2.5-5.75 kPa
LPG G30	
Total nominal thermal load	13.5 kW
Nominal thermal load steam mode	12.5 kW
Nominal thermal load convection mode	13.5 kW
Required connection flow pressure	25-57.5 mbar/2.5-5.75 kPa
Natural gas H G20	
Total nominal thermal load	13 kW
Nominal thermal load steam mode	12 kW
Nominal thermal load convection mode	13 kW
Required connection flow pressure	18-25 mbar/1.8-2.5 kPa

Gas supply/connection: 3/4"

Other gas types and voltages on request

Connection requirements water

Water inlet (pressure hose) respectively	3/4"
Water pressure (flow pressure) respectively	1.0 - 6.0 bar
Maximum flow rate per cooking system	12 I/min
Water outlet respectively	DN 50
Max. short-term waste water quantity	0.4 I/sec

Only use temperature-resistant waste water pipes

Connection conditions exhaust air and thermal load

Latent heat load	569 W
Sensible heat output	680 W
Noise level (electric)	55 dBA
Noise level (gas)	60 dBA

Connection requirements data

LAN data interface	RJ45
WiFi data interface	IEEE 802.11 a/g/n

Minimum clearances during installation

Minimum clearance	Left	Back	Right
Standard	50 mm	0 mm	50 mm

> Comprehensive technical information on kitchen planning and unit installation can be found in the planning manual or in the installation instructions on our business customer portal.

Installation conditions

- > If heat sources are acting on the left or right side of the unit, the clearance must be at least 350 mm.
- > Specific national and regional standards and regulations which concern the installation and operation of commercial cooking appliances must be complied with. The local standards and regulations for ventilation systems must be adhered to.

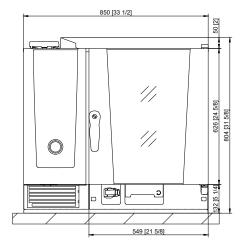
Certifications

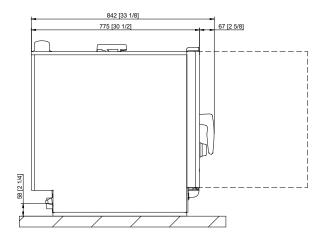


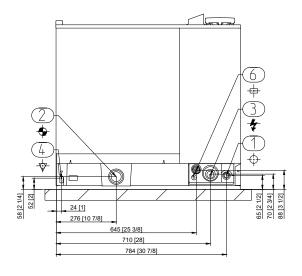
NSF certification

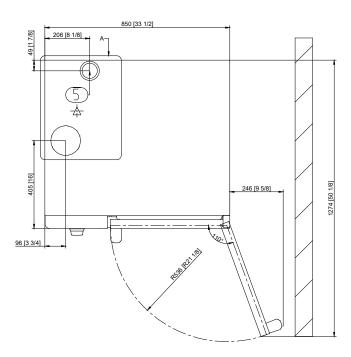
iCombi Pro (LM100) and iCombi Classic (LM200) are NSF certified, as shown on the NSF list.

Technical drawing Electric



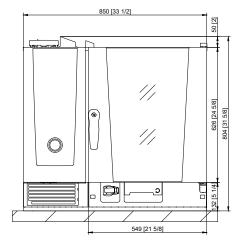


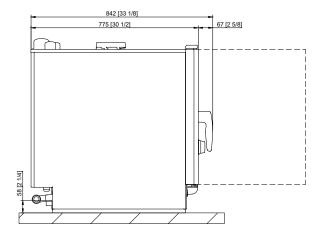


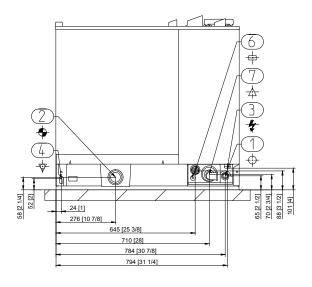


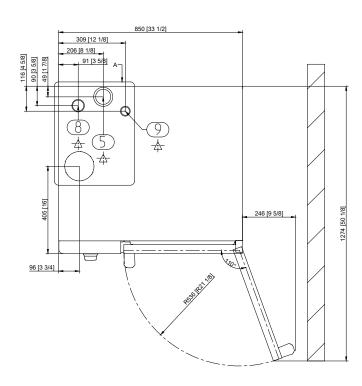
1	Water inlet
2	Water outlet
3	Electrical connection
4	Equipotential bonding
5	Ventilation pipe
6	Ethernet interface

Technical drawing Gas









1	Water inlet
2	Water outlet
3	Electrical connection
4	Equipotential bonding
5	Ventilation pipe
6	Ethernet interface
7	Gas connection
8	Exhaust pipe gas (steam)
9	Exhaust pipe gas (hot air)

Accessories

RATIONAL care tabs — effectively prevents limescale deposits Unit installation kit Wall mounting kit for 6-1/1 units Base frames in different designs - standard, with castors or fixable stainless steel feet Levelling kit to compensate for height differences and gradients in table and floor installation Mobile kit with rollers and height adjustment for floor installation Mobile ven rack trolleys and plate rack trolleys - for easy loading outside the cooking system Finishing systems for banquets Run-in rail for mobile oven racks and plate racks Transport trolleys for mobile oven rack trolleys and plate rack trolleys - standard and height adjustable Combi-Duo kit - to build a Combi-Duo for gas or electric units Heat shield - to install a unit next to a heat source, e.g. a grill Condensation breaker - to divert steam and vapours into existing exhaust systems Exhaust hood - only for electric units UltraVent Plus condensation hood - only for electric units UltraVent condensation hood - only for electric units	Accessories	Article number
Unit installation kit Wall mounting kit for 6-1/1 units Base frames in different designs – standard, with castors or fixable stainless steel feet Levelling kit to compensate for height differences and gradients in table and floor installation Mobile kit with rollers and height adjustment for floor installation Mobile oven rack trolleys and plate rack trolleys – for easy loading outside the cooking system Finishing systems for banquets Run-in rail for mobile oven racks and plate racks Transport trolleys for mobile oven rack trolleys and plate rack trolleys – standard and height adjustable Combi-Duo kit – to build a Combi-Duo for gas or electric units Heat shield – to install a unit next to a heat source, e.g. a grill Condensation breaker – to divert steam and vapours into existing exhaust systems Exhaust hood – only for electric units UltraVent Plus condensation hood – only for electric units UltraVent condensation hood – only for electric units	RATIONAL Active Green cleaner tabs - guarantees the best cleaning performance	
Wall mounting kit for 6-1/1 units Base frames in different designs - standard, with castors or fixable stainless steel feet Levelling kit to compensate for height differences and gradients in table and floor installation Mobile kit with rollers and height adjustment for floor installation Mobile oven rack trolleys and plate rack trolleys - for easy loading outside the cooking system Finishing systems for banquets Run-in rail for mobile oven racks and plate racks Transport trolleys for mobile oven rack trolleys and plate rack trolleys - standard and height adjustable Combi-Duo kit - to build a Combi-Duo for gas or electric units Heat shield - to install a unit next to a heat source, e.g. a grill Condensation breaker - to divert steam and vapours into existing exhaust systems Exhaust hood - only for electric units UltraVent Plus condensation hood - only for electric units UltraVent condensation hood - only for electric units	RATIONAL care tabs – effectively prevents limescale deposits	
Base frames in different designs – standard, with castors or fixable stainless steel feet Levelling kit to compensate for height differences and gradients in table and floor installation Mobile kit with rollers and height adjustment for floor installation Mobile oven rack trolleys and plate rack trolleys – for easy loading outside the cooking system Finishing systems for banquets Run-in rail for mobile oven racks and plate racks Transport trolleys for mobile oven rack trolleys and plate rack trolleys – standard and height adjustable Combi-Duo kit – to build a Combi-Duo for gas or electric units Heat shield – to install a unit next to a heat source, e.g. a grill Condensation breaker – to divert steam and vapours into existing exhaust systems Exhaust hood – only for electric units UltraVent Plus condensation hood – only for electric units UltraVent condensation hood – only for electric units	Unit installation kit	
Levelling kit to compensate for height differences and gradients in table and floor installation Mobile kit with rollers and height adjustment for floor installation Mobile oven rack trolleys and plate rack trolleys – for easy loading outside the cooking system Finishing systems for banquets Run-in rail for mobile oven racks and plate racks Transport trolleys for mobile oven rack trolleys and plate rack trolleys – standard and height adjustable Combi-Duo kit – to build a Combi-Duo for gas or electric units Heat shield – to install a unit next to a heat source, e.g. a grill Condensation breaker – to divert steam and vapours into existing exhaust systems Exhaust hood – only for electric units UltraVent Plus condensation hood – only for electric units	Wall mounting kit for 6-1/1 units	
Mobile kit with rollers and height adjustment for floor installation Mobile oven rack trolleys and plate rack trolleys - for easy loading outside the cooking system Finishing systems for banquets Run-in rail for mobile oven racks and plate racks Transport trolleys for mobile oven rack trolleys and plate rack trolleys - standard and height adjustable Combi-Duo kit - to build a Combi-Duo for gas or electric units Heat shield - to install a unit next to a heat source, e.g. a grill Condensation breaker - to divert steam and vapours into existing exhaust systems Exhaust hood - only for electric units UltraVent Plus condensation hood - only for electric units UltraVent condensation hood - only for electric units	Base frames in different designs - standard, with castors or fixable stainless steel feet	
Mobile oven rack trolleys and plate rack trolleys – for easy loading outside the cooking system Finishing systems for banquets Run-in rail for mobile oven racks and plate racks Transport trolleys for mobile oven rack trolleys and plate rack trolleys – standard and height adjustable Combi-Duo kit – to build a Combi-Duo for gas or electric units Heat shield – to install a unit next to a heat source, e.g. a grill Condensation breaker – to divert steam and vapours into existing exhaust systems Exhaust hood – only for electric units UltraVent Plus condensation hood – only for electric units UltraVent condensation hood – only for electric units	Levelling kit to compensate for height differences and gradients in table and floor installation	
Finishing systems for banquets Run-in rail for mobile oven racks and plate racks Transport trolleys for mobile oven rack trolleys and plate rack trolleys - standard and height adjustable Combi-Duo kit - to build a Combi-Duo for gas or electric units Heat shield - to install a unit next to a heat source, e.g. a grill Condensation breaker - to divert steam and vapours into existing exhaust systems Exhaust hood - only for electric units UltraVent Plus condensation hood - only for electric units UltraVent condensation hood - only for electric units	Mobile kit with rollers and height adjustment for floor installation	
Run-in rail for mobile oven racks and plate racks Transport trolleys for mobile oven rack trolleys and plate rack trolleys - standard and height adjustable Combi-Duo kit – to build a Combi-Duo for gas or electric units Heat shield - to install a unit next to a heat source, e.g. a grill Condensation breaker - to divert steam and vapours into existing exhaust systems Exhaust hood - only for electric units UltraVent Plus condensation hood – only for electric units	Mobile oven rack trolleys and plate rack trolleys - for easy loading outside the cooking system	
Transport trolleys for mobile oven rack trolleys and plate rack trolleys – standard and height adjustable Combi-Duo kit – to build a Combi-Duo for gas or electric units Heat shield - to install a unit next to a heat source, e.g. a grill Condensation breaker - to divert steam and vapours into existing exhaust systems Exhaust hood - only for electric units UltraVent Plus condensation hood – only for electric units	Finishing systems for banquets	
Combi-Duo kit – to build a Combi-Duo for gas or electric units Heat shield - to install a unit next to a heat source, e.g. a grill Condensation breaker - to divert steam and vapours into existing exhaust systems Exhaust hood - only for electric units UltraVent Plus condensation hood – only for electric units UltraVent condensation hood – only for electric units	Run-in rail for mobile oven racks and plate racks	
Heat shield - to install a unit next to a heat source, e.g. a grill Condensation breaker - to divert steam and vapours into existing exhaust systems Exhaust hood - only for electric units UltraVent Plus condensation hood - only for electric units UltraVent condensation hood - only for electric units	Transport trolleys for mobile oven rack trolleys and plate rack trolleys - standard and height adjustable	
Condensation breaker - to divert steam and vapours into existing exhaust systems Exhaust hood - only for electric units UltraVent Plus condensation hood - only for electric units UltraVent condensation hood - only for electric units	Combi-Duo kit – to build a Combi-Duo for gas or electric units	
Exhaust hood - only for electric units UltraVent Plus condensation hood – only for electric units UltraVent condensation hood – only for electric units	Heat shield - to install a unit next to a heat source, e.g. a grill	
UltraVent Plus condensation hood – only for electric units UltraVent condensation hood – only for electric units	Condensation breaker - to divert steam and vapours into existing exhaust systems	
UltraVent condensation hood – only for electric units	Exhaust hood - only for electric units	
•	UltraVent Plus condensation hood – only for electric units	
Additional impact protection elements for HeavyDutyl ine	UltraVent condensation hood – only for electric units	
Additional impact protection defined to recurry 2 day 2 me	Additional impact protection elements for HeavyDutyLine	
RATIONAL USB stick – for the safe transfer of cooking programmes and HACCP data	RATIONAL USB stick – for the safe transfer of cooking programmes and HACCP data	
VarioSmoker	VarioSmoker	

To achieve an optimal cooking result, you will find a wide range of cooking accessories and information on additional accessories in the accessories brochure, from your distributor or at www.rational-online.com

Planners	RATIONAL AG	
	Heinrich-Wild-Straße 202, CH-9435 Heerbrugg	
	Tel. +41 71 727 9090	
	Fax +41 71 727 9080	
	Email: info@rational-online.com	
	Visit us on the internet: www.rational-online.com	